

2023 Community Impact Snapshot

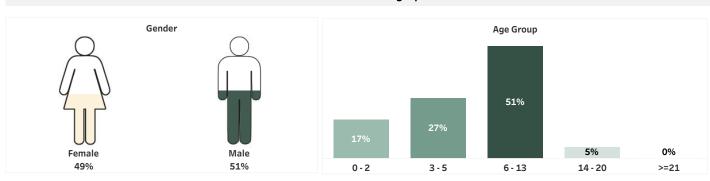


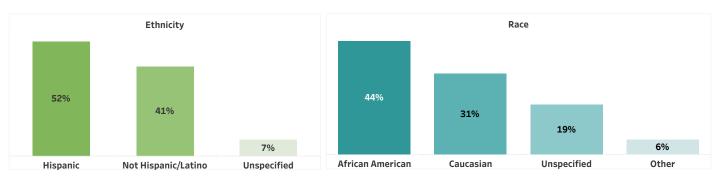
For over 35 years Drew CDC has prepared the children of Watts-Willowbrook, Compton, and South Los Angeles to succeed and thereby strengthen our community. We believe there is no substitute for a child's safety, education, and emotional and physical health, and we are committed to transparency and accountability as we work to provide children with these essential supports. That's why each year we publish our *Impact Report* describing the outcomes of our programs and services. The *Impact Report* highlights how our organization's mission and values are manifested and measured through our work, reflecting the current collective successes of Drew CDC, our clients, and our supporters.

Drew CDC's Impact (Agency-wide)

Children & Youth	Families	Child Care	Child Care Providers in	Staff Engagement
Served	Served	Providers Served	Trauma-Informed Care Training	Rating
6,824	3,834	2,550	2,482	9.4/10

Who We Served: Demographics





Providing Basic Needs Through Events

Events	Value	Meals	Participants	Turkeys	Donated Toys	Backpacks with Sup
Back2School Community Resource	\$9,475		247			247
Thanks for Giving	\$4,800	60	60	30		
Winter Wonderland	\$20,000+		1,080		2,095	

Performance and Quality Outcomes

↑ 97.50% Satisfaction Rate							
Very Satisfied	Satisfied	Not Satisfied					
63.30%	34.20%	2.50%					

■ Very Satisfied ■ Satisfied ■ Not Satisfied



2023 Community Impact Snapshot

Programs

Early Childhood STEAM Education

Children Families Served Served

319

Family Median Monthly Household Income \$2,222

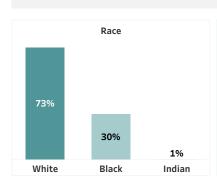
Primary Child Care Need (Employment)

Kindergarten-Ready (Graduated)

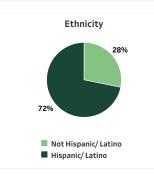
79%

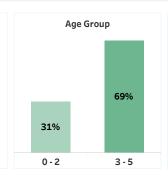
65

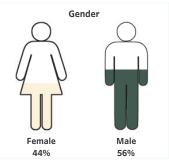
Who We Served: Demographics



387







Performance and Quality Outcomes

■ Above target ■ On target ■ Below target

62%	89%	98%	9.3	5.9	5.7	<1		
Preschool Enrollment	Toddler Enrollment	Parent Satisfaction	1 Teaching Staff Engage 1-2yrs (ITERS) Class Qu 3-5yrs (ECERS) Class Q External Reviews (Av					

Child Care Subsidy

Children & Youth Served (3% exceptional needs) 5,938

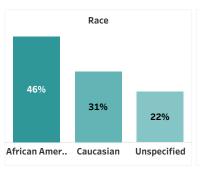
Families Served Family Median Monthly Household Income

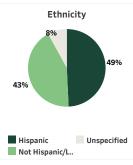
\$2,879

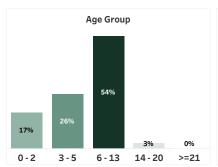
Primary Child Care Need (Employment)

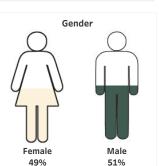
87%

Who We Served: Demographics









Performance and Quality Outcomes

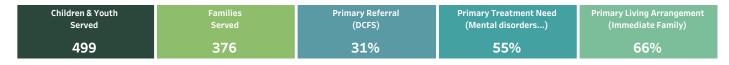
Above target

	>100%	100%	9.6	92%	100%	9.6
Participant Enrollment		Particinant Satisfaction	Staff Engagement Effort	External Deviews	Child Care Provider Satisfac	Staff Provider Engagement

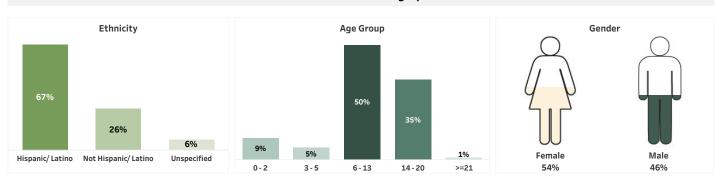


2023 Community Impact Snapshot


Mental Health & Wrap-around Services



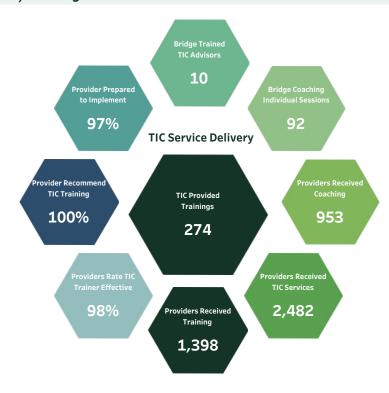
Who We Served: Demographics



Performance and Quality Outcomes



Trauma-Informed Care (TIC) Training



drewcdc.org